WELCOME TO THE WONDERFUL WORLD OF THE FEMALE LEGENDS OF ENTREPRENEURSHIP!

This is not a fantasy world, it is our world, with the difficulties and obstacles it poses to women. Especially to those women who want to follow a career in entrepreneurship. Nevertheless, many women have managed to overcome the obstacles, inspire innovative solutions and turn them to successful enterprises. Among them are the 50 legendary personalities we have chosen to be the heroines of the game that you hold in your hands. Play with them, learn more about their work and life, empower them to overcome challenges and win the game!









GOAL OF THE GAME

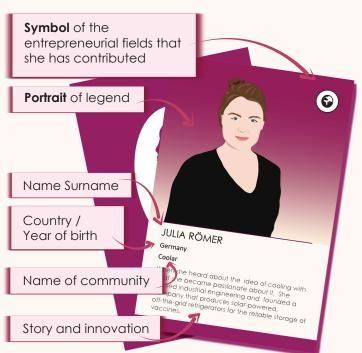
Entrepreneurship is a collaborative activity, so in the game the players work together to meet the challenges posed by the game itself. As you face challenges some of the women become **superlegends** by you using their special powers. By playing all 18 challenge cards of the game you will have achieved:

- an epic victory if you collect more than 16 superheroes,
- a significant victory is achieved if you exceed 10 superheroes.
- Otherwise try again, the game is a different experience every time!

POWER CARDS



LEGEND CARDS





CHALLENGE CARDS



THE PREPERATION OF THE GAME

Shuffle the **legend cards** and deal 5 cards to each player face up in front of him / her. Place the rest in a deck in the center.

> Shuffle the **power cards** and deal 4 to each player face up in front of him / her. Place the rest in a closed deck in the center.

You should read the description of the legend cards in front of you well and be prepared for which power cards have **keywords** that match each one. Be careful not to use any highlighter or other marker.

Once a round finishes, you take as many power cards as you need in order to have 4 cards again. If needed, you can replace one of your power cards with a new Open the first challenge card one from the stack. in the middle of the table.



While playing the basic game, remove the cards

with the **symbol** from the

challenge deck. Shuffle the

remaining **challenge** cards

and place the deck closed

Now you can open the first

challenge card and start

the game!

in the center.

To overcome the challenge, use a maximum of 2 power cards, at least one of which must contain a keyword that is also on the legend card.

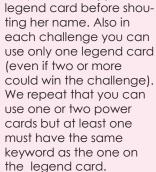














4 If the **sum** of your power stars on the power cards you used is equal or greater than the challenge difficulty stars,

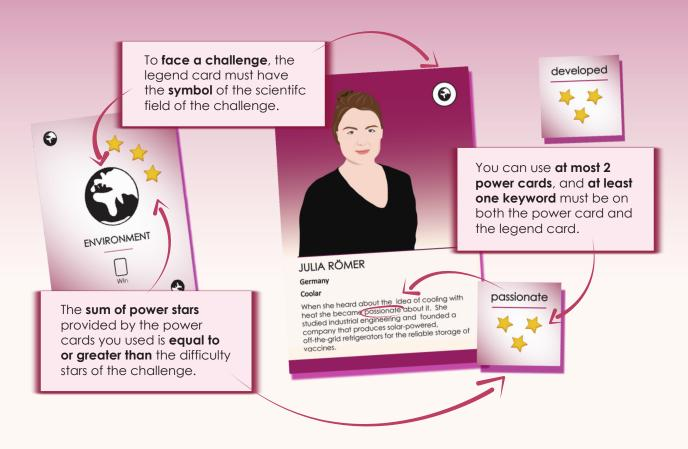
you win. Shout out loud the first name of the legend you chose!

Caution: You must place

the power card(s) on the



HOW TO BEAT THE CHALLENGE



THE END OF THE ROUND

After you have played the legend cards with the corresponding power cards there are **3 possibilities**



No player eligible to win the challenge. In this case, you just **open a new challenge**.



Victory for some (at least one) but not all players. In this case you win the extra new legend cards indicated by the challenge card. Pick the corresponding new cards from the closed legend card deck in the center and read their details to all players. Then you collaboratively choose which player(s) will take these cards. You do not win a super legend card. Also the power cards that were used are replaced with others from the closed track so that again everyone has 4 power cards.



If all the players win the challenge then you win a super legend!!! The woman whose first name was first heard becomes a super legend. The super legend card comes out of the game and is kept face down next to the player who won it to be counted at the end of the game. Then open a new legend card(s) you won according to the challenge card, and collaboratively choose which player(s) will take these card(s). Don't forget to replace the power cards you used.

Caution: You should always try to win the challenge if possible as the goal is to make as many super legends as possible. Since all cards are open there is no reason or way to avoid your contribution to the team effort. As a noble rivalry, try to be quick to make your own female legend a super legend.

Tip: To make a super legend, you all have to win a challenge at the same time. So it is important to have a better distribution of legend cards in the team according to their qualities. Make sure everyone has some legend cards from as many entrepreneurial fields as possible. You have a guide card that shows you all **5 entrepreneurial** fields, their symbols and names. Consult it every time you are asked to choose which players will get new legend card(s) you win. Also pay attention to the possible combination with power cards.







FLYie - Female Legends of Innovative Entrepreneurship Guide book of the game

This project has been funded with support from the European Commission. Its content and material reflects only the views of the authors, and the Commission cannot be held responsible for any use which may be made of the information contained therein. Project number: 2019-1-TR01-KA201-074648



the closed stack of power cards.

each round to get 4.

Always refill the power cards before



If you want to furtherly implement game based activities take a look on our "Training guide on Game-based education and activities for fostering gender equality"